# **DT SERIES, 4-WIRE** DC Current Transducers **Split-core Models**

DT Series DC Current Transducers combine a Hall effect sensor and signal conditioner into a single package for use in DC current applications up to 400 A. The DT Series DC Current Transducers unipolar and bipolar models have jumperselectable current input ranges and industry standard 0-20 mA, 4-20 mA, 0-5 VDC or 0-10 VDC outputs. Bidirectional output models provide a single range. These transducers are available in a split-core case.

## **DC Current Transducer Applications**

#### **Battery Banks**

- Monitor load current.
- Monitor charging current.
- · Verify operation.

#### Transportation

• Measure traction power or auxiliary loads.

#### Welding Processes

- · Measure the current used while welding.
- Log processing time and number of operations.

## **Photovoltaic Panels**

- Monitor panel or string current output.
- · Monitor combiner box output.



## **DC Current Transducer Features**

#### Single Range or Three Jumper-selectable Ranges

- Reduces set-up time.
- Reduces inventory.
- Eliminates zero and span pots.

#### Isolation

- Output is magnetically isolated from the input for safety.
- Eliminates insertion loss (voltage drop).

## **Internal Power Regulation**

- · Works well, even with unregulated power.
- Cuts installation cost.

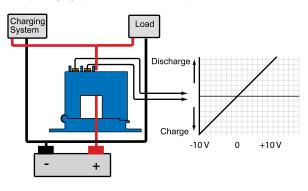
#### Split-core Design/Built-in Mounting Brackets

• Makes installation a snap.

## UL/cUL and CE Approved

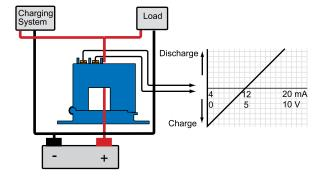
Accepted worldwide.

Battery Charging System - Bidirectional Output



 For additional Application Examples, go to www.nktechnologies.com/applications

Battery Charging System - Bipolar Output



**Test & Evaluation Units for OEMs** 

Free program expedites evaluation process. See page 3 for details.



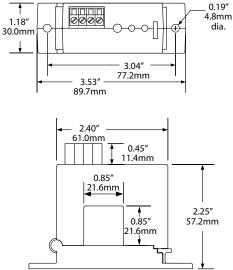
**OEMs** 

www.mod-tronic.com | sales@mod-tronic.com | 1-800-794-5883

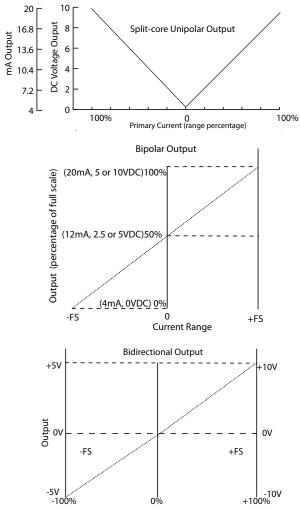
## **DC Current Transducer Dimensions**











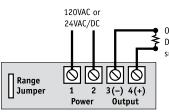
Monitored Current Range

DC Current	Transducer	Specifications
------------	------------	----------------

Power Supply	• 24 VAC/DC (20-45 VDC, 22-38 VAC)
Power Consumption	2 VA
Output Signal	• 0–20 mA, 4–20 mA, 0–5 VDC, 0–10 VDC • ±10 VDC (Bidirectional models only)
Output Limit	• 0–20 mA, 4–20 mA: 23 mA • 0–5 VDC: 5.75 VDC • 0–10 VDC: 11.5 VDC
Output Impedence	• 0–20 mA, 4–20 mA: 500 max. • 0– 5 VDC: 25 KΩ min. • 0–10 VDC: 50 KΩ min.
Accuracy	• 2.0% FS
Repeatability	1.0% FS
Response Time (90% step change)	• 100 ms average (solid-core or split-core)
Frequency Range	DC
Isolation Voltage	UL listed to 1270 VAC, tested to 3 KV
Input Range	• 0–200 A max. (solid-core) • 0–50 A min., 0–400 A max. (split-core)
Case	UL94 V-0 Flammability Rated
Environmental	-4 to 122°F (-20 to 50°C) 0–95% RH, non-condensing
Listings	UL/cUL, CE

## **DC Current Transducer Connections**

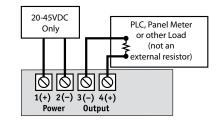
DT Series Unipolar and Bipolar Output Models



Output loop is powered by DT Transducer. No loop power supply required.

**(b)** 

DT Series Bidirectional Output Models



Notes: Deadfront captive screw terminals. 12-22 AWG solid or stranded. Observe polarity.



-100%

# DC Current Transducer Ordering Information

## DT Series Unipolar and Bipolar Output Models

Sample Model Number: DT2-420-24U-U-SP

DC current transducer, 0–100/150/200 A range, 4–20 mA output, 24 VAC/DC powered, unipolar polarity, split-core case. (DIN rail adapters are included)

	(1)		(2)	(3)				(4)				(5)		
DT		-		-	2	4	U	-			-	s	Ρ	

(1) Full Scale Range

1	50, 75, 100 A
2	100, 150, 200 A
3	150, 225, 300 A
4	200, 300, 400 A

#### (2) Output Signal

020	0–20 mA
420	4–20 mA
005	0-5 VDC
010	10 VDC

#### (3) Power Supply

24U +24 VAC/DC

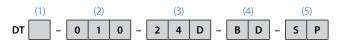
#### (4) Output Polarity

U	Unipolar (output with current in either direction)
BP	Bipolar
(5) Case St	yle

# SP Split-core

# **DT Series Bidirectional Output Models**

Sample Model Number: DT2-010-24D-BD-SP DC current transducer, 0–200 A range,  $\pm$ 10 VDC output signal, 24 VDC powered, split-core case. (DIN rail adapters are included)



(1) Full Scale Range				
1	100 A			
2	200 A			
3	300 A			
4	400 A			
(2) Output	Signal			
010	±10 VDC			
(3) Power Supply				
24D	24 VDC			
(4) Output Polarity				
BD	Bidirectional			

#### (5) Case Style

SP Split-core

