# **VTD SERIES** DC Voltage Transducers

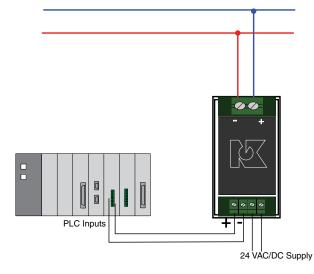
VTD Series Voltage Transducers are high-performance transducers for sensing voltage in DC powered installations. Applicable for use on circuits to 600 VDC, VTD voltage transducers provide fully isolated 0–5 VDC, 0–10 VDC, and 4–20 mA outputs proportional to rated nominal voltage in DC circuits. Housed in a slim, compact, easy-to-install DIN rail mounted case, the VTD Series comes in a variety of nominal voltages.

# Voltage Transducer Applications

#### **Voltage Monitoring**

- Detect below normal or "brown out" voltage conditions; protect against possible motor overheating.
- Identify conductor loss conditions by detecting voltage reduction in one motor lead.
- Monitor over voltage conditions associated with regenerative voltage to help in diagnosing/avoiding motor drive issues.
- Detect voltage conditions that may cause stress or damage to soft starter components (SCRs).

DC Voltage Transducer Control



 For additional Application Examples, go to www.nktechnologies.com/applications



## **Voltage Transducer Features**

#### Accurate Output

 Several ranges available for your application, from 0–15 VDC to 0–600 VDC.

## **Standard Current and Voltage Sensor Outputs**

• Industry standard outputs makes use with existing controllers, data loggers and SCADA equipment easy and reliable.

## Input/Output Isolation

• Input and output circuitry electrically isolated for improved safety of use.

## **Compact DIN Rail Mounted Case\***

• Space saving 35 mm wide enclosure mounts quickly for an attractive installation.

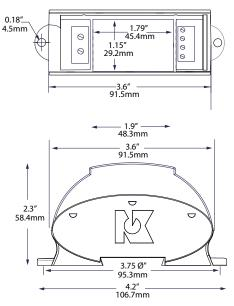
## UL/cUL and CE Approved

• Accepted worldwide.

\*For information on the DIN rail accessories kit, see page 140.

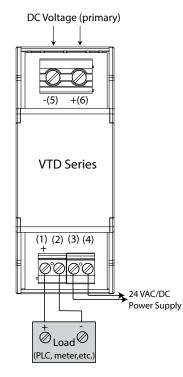
(h) ( f

#### **Voltage Transducer Dimensions**





## **Voltage Transducer Connections**



Test & Evaluation Units for OEMs Free program expedites evaluation process. See page 3 for details.

Power Supply	24 VAC/DC (20-45 DC, 22-38 VAC)
Input Range	15 V, 25 V, 50 V, 150 V, 300 V, 600 VDC
Power Consumption	<2 VA
Output	<ul> <li>4–20 mA (capped at 24 mA max.)</li> <li>0–5 VDC (capped at 5.75 VDC)</li> <li>0–10 VDC (capped at 11.5 VDC)</li> </ul>
Output Loading	• 4–20 mA output: <500 Ω • 0–5/10 VDC output: >10 KΩ
Response Time	250 ms (90% step change)
Accuracy	<1%
Isolation Voltage	UL listed to 1270 VAC, tested to 5 KV
Frequency Range	DC
Case	UL94 V-0 Flammability Rated
EMC/Immunity	EN50081-1, EN50082-2
Ripple	<1% (peak to peak)
Environmental	-4 to 122°F (-20 to 50°C) 0–95% RH, non-condensing
Listings	UL/cUL, CE

# Voltage Transducer Ordering Information

Voltage Transducer Specifications

Sample Model Number: VTD1-420-24U-DIN DC voltage transducer with 25 V range, standard 4–20 mA proportional output; 24 V externally powered with a DIN rail compatible case.



(1) Nominal Range	
0	0-15 VDC
1	0-25 VDC
2	0-50 VDC
3	0-150 VDC
4	0-300 VDC
5	0-600 VDC
(2) Output Type	
005	0-5 VDC
010	0-10 VDC
420	4–20 mA

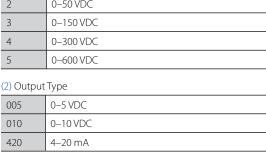
(3) Supply Voltage

24U 24 VAC/DC external power supply

(4) Mounting

DIN DIN rail compatible









ls.



**OEMs**